



Classmate Student Tables

4 leg welded steel frame to enhance strength and stability with a centrally braced top frame. Anti-scratch ripple powdercoat finish. Radiused corners. Adjustable feet.

Single: Senior: 600 W | 600 D | 720 H (mm) 700 W | 550 D | 720 H (mm) 1200 W | 600 D | 720 H (mm) 1500 W | 750 D | 720 H (mm) Double: Tertiary: Multi use: 1800 W | 900 D | 720 H (mm)

Options: 2 or 4 lockable wheels Tote boxes (single & double only)



Classmate Trapezium Table 🏚

4 leg welded steel frame to enhance strength and stability with a centrally braced top frame. Anti-scratch ripple powdercoat finish. Radiused

Sizes: 1200 W | 520 D | 720 H (mm) 1500 W | 750 D | 720 H (mm)

Options: 2 or 4 lockable wheels



Classmate Half Round Table 🏚

4 leg welded steel frame to enhance strength and stability with a centrally braced top frame. Anti-scratch ripple powdercoat finish. Radiused corners.

Size: 1200 W | 600 D | 720 H (mm) Options: 2 or 4 lockable wheels









Classmate Exam Table

Compact table with convenient, safety action folding legs for ease of storage. Durable top with radiused corners and durable high impact edging resists knocks and scratches.

800 W | 550 D | 730 H (mm)

Options: Trolley (holds 10 tables)



Classmate Art Bench

4 leg welded steel frame to enhance strength and stability with a centrally braced top frame. Anti-scratch ripple powdercoat finish. Radiused corners.

Sizes: 1200 W | 600 D | 890 H (mm) 1200 W | 1200 D | 890 H (mm) 1800 W | 600 D | 890 H (mm) 1800 W | 900 D | 890 H (mm)

Options: 4 lockable wheels



Classmate Crescent Table

Welded steel frame to enhance strength and stability with a centrally braced top frame. Antiscratch ripple powdercoat finish. Adjustable

900 Ø | 720 H (mm) Size: Seats 4 1200 Ø | 720 H (mm) Seats 6

Options: 2 or 4 lockable wheels



Welded steel frame to enhance strength and stability with a centrally braced top frame. Antiscratch ripple powdercoat finish. Adjustable

Sizes: 900 Ø 1 720 H (mm) Seats 4 1200 Ø | 720 H (mm) Seats 6

Options: 2 or 4 lockable wheels



Pippee Table

Convenient size for use as either an exam or spare classroom table. Seating one student, its easy to clean and stackable up to 10 units high.

Size: 740 W | 500 D | 720 H (mm)



Campus Table With a sturdy surface, the Campus Table is

ideal for exam time. Quickly and easily stacks for convenient storage and portability.

700 W | 500 D | 730 H (mm)

Options: Trolley (holds 15 tables)



Unique, patented lift design that does not require power or manual crank handles. Simply press and lift handle to quickly raise

and lower the desk to your desired height.

1200 W | 750 D | 700-1130 H (mm) 1350 W | 750 D | 700-1130 H (mm) 1500 W | 750 D | 700-1130 H (mm)

Other sit-stand options available, please enquire



Studiwell Tables - Height Adjustable 10

Patented and AFRDI approved ergonomic table. 5 height increments (495-555-610-660-720mm).

600 W | 600 D | 495-720 H (mm) 1200 W | 600 D | 495-720 H (mm) Trapezium: 1200 W | 600 D | 495-720 H (mm)

Options: Tote boxes



Studiwell Deluxe - Height Adjustable

4 leg, height adjustable student table. Durable steel frame with leg bracing for added strength. 5 height increments (565-620-670-720-765mm).

600 W | 600 D | 565-765 H (mm) 1200 W | 600 D | 565-765 H (mm)

Options: Tote boxes (single and double only) 2 or 4 lockable wheels



Studiwell Round - Height Adjustable 10

Patented and AFRDI approved ergonomic table. Ideal for interactive learning. 5 height increments (495-555-610-660-720mm).

1600 Ø | 495-720 H (mm) 1800 Ø | 495-720 H (mm) 2000 Ø | 495-720 H (mm) Half round: 1200 W | 600 D | 495-720 H (mm)

Options: Tote boxes (half round only)

TABLE COLOUR OPTIONS



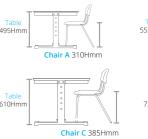
write Writeable

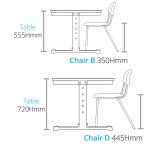
TABLE HEIGHTS



TABLE AND CHAIR CHART

(Select the correct size chair for your table)





www.vef.com.au 1300 96 66 40





Studio Art Stool

Frame braced for added strength. Ideal for science, art and graphics classrooms.

Size: 300 W | 270 D | 650 H (mm)

Options: Timber or vinyl upholstered seat Other heights available



Proform Art Stool

Ergonomically designed for correct posture. Splayed legs provide added stability and minimise the potential for tipping. Replaceable plastic seat with waterfall front for improved comfort. Durable scratch resistant ripple powder coated finish. Stackable up to 7 high

410 W | 580 D | 650 H (mm)

Options: Chemistry/Graphics stool (with back) Sled Base

Upholstered seat



Maruchi Stool

Lightweight stool that can quickly and conveniently be added to any setting to provide additional seating. Stacks away.

350 Ø | 490 H (mm)



Sway Stool

This lightweight stool is made out of hard, durable polypropylene to provide longevity with its base designed with an anti-slip cushion.

330 Ø | 370 H (mm) 330 Ø | 450 H (mm)

SEAT SIZES







Proform



SEAT COLOUR OPTIONS















* For alternative colours please refer to the Fabrics and Finishes brochure available at www.vef.com.au/downloads



Proform Student Chair

Ergonomically designed for correct posture. Splayed legs provide added stability to minimise the potential for tipping. Separate, replaceable seat and back. Waterfall front for improved comfort. Durable scratch resistant ripple powder coated finish. Stackable up to

Sizes: 310 H (mm) Infant | 385 H (mm) Grade 3-4 350 H (mm) Prep-2 | 445 H (mm) Grade 5+

Options: Sled Base (indent) Upholstered seat and back Gas lift or drafting Trolley (holds 10 chairs)



Pippee Chair

Plastic stacker chair that is lightweight and durable. Indoor/outdoor UV stabilized. Fully recyclable. Stackable up to 10 high.

450 H mm

Options: Proform trolley (holds 10 chairs)



Campus Chair

Solid, reinforced, steel rod frame. Upholstered with high density foam for longevity and comfort. Stackable chair. Features angled feet to increase stability and prevent damage to floor surfaces.

Size: 440 W | 540 D | 760 H, seat height 480 (mm)

VE Basics Range of fabrics

Smart Chair



Contemporary and bold, the Smart chair is ideal for visitors and general lounge areas. 100mm thick seat cushion makes lounging an absolute pleasure.

Size: 560 W | 680 D | 770 H, seat height 420 (mm)

Options: Chrome or stainless steel frame Wide range of fabric and vinyl options



Proform Beam Seating

Ergomonically designed for correct posture. Splayed legs provide added stability to minimise the potential for tipping. Separate, replaceable seat and back. Waterfall front for improved comfort. Durable scratch resistant ripple powder coated finish. Stackable up to 3.

1640 W | 560 D | 445 H (mm)

Options: Upholstered seat and back



VE Flex Chair

Natural flex for comfort. Frame made from high tensile steel with additional bracing for added strength. Fine texture finish.

Sizes: 350 H (mm) Prep-2 | 385 H (mm) Grade 3-4 460 H (mm) Grade 6+ | 500 H (mm) Senior

Options: Gas lift or drafting Trolley (holds 15 chairs)



Ergonomically designed to encourage good posture whilst providing comfort. Strong and durable, yet light weight and easy to position. Splayed legs inhibit rocking. Stackable up to 12.

Sizes: 360 H (mm) Prep-2 | 400 H (mm) Grade 4 460 H (mm) Grade 6+



Swift Chair

Fully ergonomic chair with contoured lumbar support and weight activated gas lift. AFRDI approved mechanism.

480 W | 520 D | 460-580 H (mm)

Wide range of fabric options Fixed or adjustable arms High back



Erica Poly Tablet Arm Chair 🚯

High quality poly retractable tablet arm. Stackable up to 4 high. Plastic seat and back.

Size: 540 W | 580 D | 780 H, seat height 430 (mm)

Options: Upholstery

Chair available without tablet arm



Falcon Chair

Stylish chrome base and square back. Fully ergonomic. Provides added comfort with an over sized seat. Heavy duty gas lift and castors provide durability and longevity.

540 W | 560 D (mm)

Options: Wide range of fabric options With adjustable arms







Storewell Bag Storage Unit

Practical, flexible and mobile, making it ideal for innovative learning spaces. Supplied with rails so you can add totes for additional storage. Mobile with lockable castors.

Sizes: 4 compartment: 805 W | 500 D | 1060 H (mm) 8 compartment:1600 W | 500 D | 1060 H (mm)

Options: Tote boxes

Doors (pictured right)

Pinnable surface at back and/or sides





Fusion Storage Unit

Perfect for storing and organising small, loose items to ensure that they're easily accessible. Includes 16 tote boxes to optimise storage space. Double sided. Ideal for STEAM/STEM.

Size: 1200 W | 780 D | 740 H (mm)



Secure-it Locker - 4 door

Melamine carcass with steel frame with antiscratch powder coating. Hasp and staple, suits combination lock.

Size: 730 W | 580 D | 1860 H (mm)

Options: Sloping top Combination lock



Podz Blade Workstation

Includes storage and castors with a compact footprint making it ideal as a teacher's desk. Match it with the Podz round table to instantly add a meeting table.

1300 W | 780 D | 720 H (mm)



Storewell Mobile Trolley

Practical, flexible and mobile, making it ideal for innovative learning spaces. Supplied with totes to store your essential resources. Mobile with lockable castors.

Sizes: 5 tote: 420 W | 450 D | 920 H (mm) 10 tote: 820 W | 460 D | 920 H (mm) 15 tote:1250 W | 460 D | 920 H (mm)

Options: Charcoal or clear tote boxes Storewell Deluxe Mobile Trolley



Fusion Learning Centre

Features magnetic, porcelain whiteboard with push-up paper holder, big book storage, lockable wheels, 1 adjustable shelf and 2 totes.

820 W | 450 D | 1570 H (mm)

Options: Deluxe (with slide out extended table)



Secure-it Locker - 6 door

Melamine carcass with steel frame with antiscratch powder coating. Hasp and staple, suits

730 W | 580 D | 1860 H (mm) Size:

Options: Sloping top Combination lock



Sorrento Bookcase

Stylish dual tone with a Storm solid back. Adjustable shelves for maximum flexibility.

900 W | 320 D | 900/1200/1800 H (mm) 900 W | 450 D | 2100 H (mm)

Options: Storm/Beech or Storm/Grey



Tidus Satellite Desk

Combines functionality with convenience. Standing height mobile desk with 4 storage drawers and lockable castors. Ideal for teacher's on the move.

Size: 485 W | 550 D | 1070 H (mm)

Options: Retracting table top Handles



Mobile Whiteboard

Includes a durable porcelain whiteboard backed by a 10 year warranty for longevity making it ideal for daily classroom use. Lockable castors. Pivoting magnetic whiteboard provides dual writing surfaces.

Sizes: 1200/1500/1800/2400 W | 900 H (mm) 1200/1500/1800/2400 W | 1200 H (mm)



Secure-it Locker - 8 door mobile 1

Melamine carcass with steel frame with antiscratch powder coating. Hasp and staple, suits combination lock.

1600 W | 500 D | 1060 H (mm) Size:

Options: 4 door Numbered




Pinboards - Wall mounted


Stylish aluminium frame and pinnable fabric that is Velcro compatible.

> 600 W | 15 D | 450 H (mm) 900 W | 15 D | 600/900 H (mm) 1200 W | 15 D | 900/1200 H (mm) 1500 W | 15 D | 900/1200 H (mm)

> > Additional sizes available, please enquire









1300 96 66 40 www.vef.com.au



